## Year 1 / 5-7 years - Lesson Overview

We Use Respectful Words When We Chat to People

**1. My Online Avatar** The function of avatars.

**2. The Internet for Communication** The internet is used for communication.

**3. Online Communication vs Face-to-Face Communication** Emojis can be an effective way to communicate online.

**4. Badge Round-Up** Avatars Ahead!, Fun Favourites, Weekend Round-Up

#### We Are Kind and Honest Online

**1. My Online Profile** How to put information on the internet.

**2. One Click Can Last** Information can stay online and can be copied.

**3. To Share or Not to Share** Some information should never be shared online.

**4. Badge Round-Up** Activities for applying the knowledge learned

We Keep Ourselves Safe Online by Using Privacy Settings and Common Sense

**1. What Makes Me, Me?** Information that is personal to me.

**2. Why I Should Check Before I Share** Check with a trusted adult before you share any information online.

**3. The Superpower of Passwords** Passwords can be used to protect information and devices.

**4. Badge Round-Up** Activities for applying the knowledge learned

### We Think Carefully about What We Do

**1. Goodies and Baddies** What makes someone a goody or a baddy?

**2. A Funny Feeling When Something is Wrong** Recognise when something is wrong and know what to do.

**3. The Importance of Saying No** Use the word no especially when hurt or upset.

**4. Badge Round-Up** Creating Characters, Body Behaviours, No Nonsense

We Ask Questions and Are Open-Minded

**1. Internet Quest** Use the internet to access information and what devices can access the internet.

**2. Treasure Hunt** How to find information on the internet.

**3. Super Searcher** Use simply keywords when searching.

**4. Badge Round-Up** Activities for applying the knowledge learned

We Use Technology to Help Us in Different Ways

**1. My Wonderful Work** The work we create belongs to us.

**2. Signed and Sealed** Naming our work shows others that it belongs to us.

**3. Online Ownership** Work we create ourselves on technology belongs to us.

**4. Badge Round-Up** Activities for applying the knowledge learned

## **Teacher Led Lessons**



QUES

No No We Take Care of Our Minds and Bodies



FEEL

**1. Rockin' Rules** The need for screen time rules.

**2. Sensible Screen Use** A good time to use screens.

**3. Alternative Activities to Screen** Use Alternative activities to screen use.

**4. Badge Round-Up** Recognise Those Rules, Truthful Thinking, Go Screen-Free!

### We Are Kind and Thoughtful to People

**1. Villians in Our Fairy Tales** People can be not so kind online.

**2. Be Kind and Caring** The effects of kind and unkind behaviour on our emotions.

**3. It's Nice to Be Nice** Acceptable online behaviour.

**4. Badge Round-Up** Activities for applying the knowledge learned





CHA

MIND



## Year 2 / 5-7 years - Lesson Overview

We Use Respectful Words When We Chat to People

1. Mu Online Avatar The function of avatars.

2. The Internet for Communication The internet is used for communication.

3. Online Communication vs Face-to-Face Communication Emojis can be an effective way to communicate online.

4. Badge Round-Up Avatars Ahead!, Fun Favourites, Weekend Round-Up.

#### We Are Kind and Honest Online

1. Follow the Digital Footprints Infomation put online can last a long time.

2. Can Information Put Online Really Last a Lifetime? How?How information put online can last a lifetime.

3. Made a Mistake Talk to a trusted adult if you,ve posted the wrong information online.

4. Badge Round-Up Activities for appluing the knowledge learned.



5

CHAY

MIND

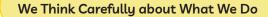
We Keep Ourselves Safe Online by Using **Privacy Settings and Common Sense** 

1. My Online Story Online information about me can be seen by others.

2. Protecting My Privacy Rules for keeping my information private.

3. Internet Enabled Devices Devices in the home that can connect to the internet.

4. Badae Round-Up Activities for applying the knowledge learned.



1. Online Identitu Differences between real-life and online identities.

2. The Importance of Persistence Why persistence is an important skill in staying safe online.

THING

QUES

LEAR

No/

3. Who Are Your Trusted Adults Identifying trusted adults and knowing how they can help.

4. Badae Round-Up Profile Inspectors!, Forward Focus!, Persistence Power!

We Ask Questions and Are **Open-Minded** 

**1.** Online Navigators Use keywords and navigate a simple webpage to find information.

2. Sau It! Using voice-activated searching.

3. Fact vs Fiction Identifu if online information is true or false.

4. Badge Round-Up Activities for applying the knowledge learned.

We Use Technology to Help Us in **Different Ways** 

1. Made By Me, Owned By Me Explain why work I create belongs to me.

2. Save to Secure Save work to show ownership.

3. Super Saver Ways of saving work both online and offline.

4. Badae Round-Up Activities for applying the knowledge learned.

## Teacher Led Lessons



**1.** Devices and Screen Time Why we should limit screen time.

2. When and Where Should I Use Devices? Where and when is screen time appropri-ate?

3. Choosing Wisely Comparing communication technologies.

4. Badge Round-Up Reflect and Sketch, A Beautiful Balance, Let's Roll It!!

### We Are Kind and Thoughtful to People

FEEL

1. Meaninaful Moments Recognise different behaviour online.

2. Sticks and Stones How bullying makes us feel.

3. Standing Tall Seek help when you need it.





## Year 3 / 7-9 years - Lesson Overview



We Adapt Our Language to Suit the **Audience When Communicating** 

#### **1.** Making New Friends Online

Risks associated with meeting and talking to people I don't know.

#### 2. Trust Tips Knowing what to do when we feel upset.

#### 3. Differences between Online Friendships and Face-To-Face Friendships

Differences between friendships that are online and friendships that are face to face.

#### 4. Badge Round-Up

News Update!, Personal Pledge, What Could Be Bette



### We Act with Integrity and Honesty

**1.** Famous or Frightened Search for information about myself online.

2. Stop and Think before You Type and Share Be careful when sharing information about yourself or others online.

3. Talking to My Trusted Adult Unsure about what information to share online, speak to a trusted adult.

4. Badge Round-Up Activities for applying the knowledge learned

We maintain online security by using privacy settings and common sense

1. Choose Wisely: To Share or Not to Share Only share information with people we trust.

2. Protecting Powerful Passwords The power of passwords and keeping them private.

3. Clever Connections Connected devices can collect and share our information.

4. Badge Round-Up Activities for applying the knowledge learned



1. Real-Life and Online Identitu Safe online sharing through the exploration of real-life and online identities.

THINK

QUEST

LEARA

NON

2. Online Identity and Positive Self-Talk Recognise online identities as only part of a whole person and explore the importance of positive self-talk.

3. Plotting the Right Path Strategies for solving problems.

4. Badae Round-Up Post Hoax, Flip It, Help Swap

Question It We Ask Questions, Research Ideas and Are Open-Minded

1. Thinking Technology Using autocomplete or word completion.

2. Buu or Sell Using the internet to buy or sell.

3. Right or Wrong Difference between beliefs, opinions and facts.

4. Badge Round-Up Activities for applying the knowledge learned

We Use Technology to Share, Research and Communicate Ideas and Experiences

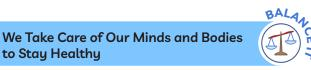
1. Other Peoples' Projects Other peoples' work belongs to them.

2. It Belongs to Someone Content on the internet belongs to someone.

3. Who Owns It? Identifying who owns content online.

4. Badge Round-Up Activities for applying the knowledge learned

## **Teacher Led Lessons**



FEEL

1. When Screen Time Goes on Too Long Why a balance is needed when using screens.

to Stay Healthy

2. Screen Activities That Take Up Too Much Time What we need to stay happy and healthy.

3. If Life Only Existed Online Knowing when to use face-to-face or online communication.

4. Badge Round-Up Screen-Free Weekend, Board not Bored!, Comic Creation

### We Use Our Empathy and Resilience to Learn from Our Mistakes

1. Feeling Unsafe or Upset What is bullying and how do people bully?

2. Look Closelu Bullying scenarios: Is it actually bullying?

3. Being Kind and Friendly Rules: How to behave online.





## Year 4 / 7-9 years - Lesson Overview



We Adapt Our Language to Suit the Audience When Communicating

**1. Investigating the Badges of Honour** What they mean and how to earn badge power

**2. Choosing a Safe Screen Name** Creating a safe screen name.

**3. Safe Online Chat** Ways of communicating safely online.

**4. Badge Round-Up** Chat It Out!, Screen Name Game, What Did You Say?



## We Act with Integrity and Honesty

1. Can Strangers Really Find My Personal Information Online?

Others can find out information about me by searching online.

## 2. You've Been Changed, Copied and Shared and You're Unaware!

Online information about me could have been created, copied or shared by others.

**3. Protecting Precious Profiles** What can we do to protect our online profiles?

**4. Badge Round-Up** Activities for applying the knowledge learned

We maintain online security by using privacy settings and common sense

**1. Powerless Passwords** What makes a good password?

**2. They Want to Be Me** Why people online pretend to be someone they are not.

**3. You're Being Monitored!** Internet use can be monitored.

**4. Badge Round-Up** Activities for applying the knowledge learned We Reflect on Our Behaviour and Decide How to Act

**1. Online Identities** Create an online identity using selfies.

**2. Our Online Armour** Protecting your online identity.

**3. Who To Turn To** What to do when something goes wrong online.

**4. Badge Round-Up** Who Am I?, Create a Comic, The Natter Net

Question It We Ask Questions, Research Ideas and Are Open-Minded



4

THINK

**1. Finding the Facts** Differentiate between beliefs, opinions and facts. What makes a fact, a fact?

**2. Lots of Voices Doesn't Make it True** Lots of people sharing the same beliefs or opinions doesn't make them true.

**3. Amazing Advertising** Methods used to encourage people to buy online.

**4. Badge Round-Up** Activities for applying the knowledge learned

## We Use Technology to Share, Research and Communicate Ideas and Experiences

**1. Digital Empathy** I can show you that I am kind online

**2. Right to Reuse** Why we should consider the owner of the content and if we have the right to reuse it.

**3. Consider the Content** Examples of content that can be reused.

**4. Badge Round-Up** Activities for applying the knowledge learned

# **Teacher Led Lessons**

We Take Care of Our Minds and Bodies to Stay Healthy



FEEL,

**1. Time on Technology** Time on technology taking away from other activities.

**2. The Importance of Sleep** The importance of sleep and the effect of devices on sleep.

**3. Manage Your Screen Time** Strategies to help limit screen time.

4. Badge Round-Up What in the Word, Bedtime Beats, Stay on Track

## We Use Our Empathy and Resilience to Learn from Our Mistakes

**1. Where on the Web?** Where bullying might take place online.

**2. I Spy with My Little Eye** Kindness and unkindness through a range of media.

**3. Misunderstood** How our online actions could affect others.





## Year 5 / 9-11 years - Lesson Overview

CHAY

We Adapt Our Language to Suit the **Audience When Communicating** 

**1.** Recognising Negative Behaviour Negative online behaviour - what to do?

2. Joining and Contributing to Online Groups The ins and outs of online groups.

3. Feeling Left Out Dealing with emotions from being left out.

4. Badge Round-Up Reframe It, Logo Logic, You Choose!



MIND

We Reflect on Our Behaviour and Decide How to Act

1. What Information Should You Share Online? Sharina information online - associated risks.

2. Fake Profiles Spotting fake profiles.

3. Are Fake Profiles OK? Reasons for fake profiles.

Are Open-Minded

**1. Sensible Searching** 

Strategies for effective searching. 2. Misinformation vs Disinformation

How accurate is online information?

3. Inaccurate Information

4. Badge Round-Up

4. Badge Round-Up Sort My Settings, Two Lies and One Truth, Balanced Argument

Differences between misinformation and disinformation online.

We Ask Questions, Research Ideas and

## We Act with Integrity and Honesty

1. We act with integrity and honesty. Project Part One: Choose a Famous Person

2. Search and compile information. Project Part Two: Evaluating Your Information

3. Evaluate your collected information. Project Part Three: Assess the Fake Information

4. Badge Round-Up Strategies for identifying fake information.



We Use Technology to Share, Research and Communicate Ideas and Experiences

Activities for applying the knowledge learned

1. Copying Content What is copuing and why is it bad?

2. Acceptable or Unacceptable to Use When is it acceptable to use the work of others?

3. Consented Content Examples of content that is consented to be reused.

4. Badae Round-Up Activities for applying the knowledge learned

# Teacher Led Lessons



We Take Care of Our Minds and Bodies to Stay Healthy



FEEL,

1. A Healthy Night's Sleep Using technology and the quality of sleep.

2. Is Technology Distracting Us? How technology can distract us.

3. The Science of Sleep Screen time can affect sleep.

4. Badge Round-Up Let's Have an ArgYOU-MEnt, Distract a Doodle, Battle Brains



LEAR

We Use Our Empathy and Resilience to Learn from Our Mistakes

**1. Looking After Our Friends** Recognise when someone is upset, hurt or angry online.

2. Helping Our Friends How to help a friend that is being bullied.

3. Protecting Myself Steps I can take to protect myself if I feel hurt, upset or angru.

4. Badge Round-Up Activities for applying the knowledge learned



We maintain online security by using privacy settings and common sense

1. Powerful Passwords Create and use strong and secure passwords.

2. Nosey Apps! How apps or services can read and share personal information with others.

3. Greedy Apps! How and why some apps may request or take payment.

## Year 6 / 9-11 years - Lesson Overview

CHAY

MIND

SECUP

5

We Adapt Our Language to Suit the **Audience When Communicating** 

1. Our Class Code of Conduct Whu do codes of conducts exist?

2. Think Before You Speak or Type Problems associated with rash or impulsive communication.

3. Finding Support How to report problems and support others online.

4. Badge Round-Up Life Rules!, Find Your Facts!, Letter to my Trusted Adult




1. Developing and Protecting My Online Reputation How online reputations and peoples' opinions are linked.

2. Developing an Awareness of My Digital Footprint The creation of an information trail and its contribution to our digital footprints.

3. Safeguarding Your Future Whatever That Might Be How information shared in the past can affect the future.

4. Badge Round-Up Activities for applying the knowledge learned



1. How to Create a Password Different passwords for different services and managing those passwords.

2. Permissions and Privacy Settings What are app permissions? How to increase privacy settings on certain apps.

3. Strategies for Scams How to identify scams or phishing online.

4. Badge Round-Up Activities for applying the knowledge learned



1. Gender and Media's Influence How the media portrays gender.

2. Permission to Be You! Minimising negative feelings felt when using social media.

3. Reporting and Getting Help Where to get help when faced with a difficult online situation.

4. Badge Round-Up State Your Case, Accentuate the Positive, Roll the Dice

We Ask Questions, Research Ideas and Are Open-Minded

1. Knowing and Using Search Engines Effectively How search engines work and strategies for using them effectivelu.

### 2. Fake News and False Claims

Encountering manipulators or influences online and to deal with them.

#### 3. Check Your Facts

Skills and strategies to determine the validity of the facts presented online.

#### 4. Badge Round-Up

Activities for applying the knowledge learned

We Use Technology to Share, Research and Communicate Ideas and Experiences

1. Copuright Free Content Using search tools to identify copyright-free content.

2. Praise Where Praise is Due How to acknowledge sources used from the internet.

3. Making References How to make references of used content.

4. Badae Round-Up Activities for applying the knowledge learned

# **Teacher Led Lessons**



QUESTION

LEAR

We Take Care of Our Minds and Bodies to Stay Healthy



FEEL,

**1. Self-Regulation and Screen Time** Self-reflection and self-regulation on screen time.

2. How Useful is My Screen Time? Useful screen time and alternatives to screen time.

3. Screen Strategies Explore built-in features of screen moderation.

4. Badge Round-Up Screen Time Scales, The Interview, Sleep Story

## We Use Our Empathy and Resilience to Learn from Our Mistakes



**1. Getting Help and Reporting Concerns** What helpline services are available?

2. Gathering Evidence How to capture evidence before seeking help.

#### 3. Ban Bulluina Campaian

Report concerns both in school and at home about online bullying.

